UNITED STATES SECURITIES AND EXCHANGE COMMISSION Washington, D.C. 20549

FORM 8-K

CURRENT REPORT PURSUANT TO SECTION 13 OR 15(D) OF THE SECURITIES EXCHANGE ACT OF 1934

Date of Report (Date of earliest event reported): July 11, 2023

TIGO ENERGY, INC.

(Exact name of registrant as specified in its charter)

Delaware	001-40710	83-3583873	
(State or other jurisdiction of incorporation)	(Commission File Number)	File Number) (I.R.S. Employer Identification No.)	
655 Campbell Technology Parkway, Suite 1 Campbell, California	50	95008	
(Address of principal executive offices)		(Zip Code)	
(F	(408) 402-0802 Registrant's telephone number, including area code)		
(Form	Not Applicable er name or former address, if changed since last rep	ort)	
Check the appropriate box below if the Form 8-K is intended to	simultaneously satisfy the filing obligation of the re	gistrant under any of the following provisions:	
☐ Written communication pursuant to Rule 425 under the Sec	curities Act (17 CFR 230.425)		
☐ Soliciting material pursuant to Rule 14a-12 under the Exch.	ange Act (17 CFR 240.14a-12)		
☐ Pre-commencement communications pursuant to Rule 14d-	·2(b) under the Exchange Act (17 CFR 240.14d-2(b))	
☐ Pre-commencements communications pursuant to Rule 13e	e-4(c) under the Exchange Act (17 CFR 240.13e-4(c)))	
Securities registered pursuant to Section 12(b) of the Act:			
Title of each class	Trading Symbols	Name of each exchange on which registered	
Common Stock, par value \$0.0001 per share Warrants to purchase Common Stock, at an exercise price of \$11.50 per share	TYGO TYGOW	The Nasdaq Stock Market LLC The Nasdaq Stock Market LLC	
Indicate by check mark whether the registrant is an emerging g the Securities Exchange Act of 1934 (§240.12b-2 of this chapter		ities Act of 1933 (§230.405 of this chapter) or Rule 12b-2 of	
Emerging Growth Company ⊠			
If an emerging growth company, indicate by check mark if the accounting standards provided pursuant to Section 13(a) of the		tion period for complying with any new or revised financial	

Item 7.01. Regulation FD Disclosure.

Tigo Energy, Inc. (the "Company") is furnishing this Current Report on Form 8-K in connection with the disclosure of certain information about the Company in the form of an investor presentation (the "Investor Presentation"), which will be referenced at upcoming investor meetings. A copy of the Investor Presentation is furnished as Exhibit 99.1 to this Current Report on Form 8-K and is incorporated into this Item 7.01 by reference. A copy of the Investor Presentation is also available on the Investor Relations section of the Company's website at https://investors.tigoenergy.com/.

The information contained in the Investor Presentation is summary information intended to be considered in the context of the Company's Securities and Exchange Commission ("SEC") filings and other public announcements that the Company may make, by press release or otherwise, from time to time. The Investor Presentation speaks only as of the date of this current report on Form 8-K. The Company undertakes no duty or obligation to publicly update or revise the information included in the Investor Presentation, although it may do so from time to time. Any such updating may be made through the filing of other reports or documents with the SEC, through press releases or other public disclosure. In addition, the exhibit furnished herewith contains statements intended as "forward-looking statements" that are subject to the cautionary statements about forwardlooking statements set forth in such exhibit. By furnishing the information contained in the Investor Presentation, the Company makes no admission as to the materiality of any information in the Investor Presentation that is required to be disclosed solely by reason of Regulation FD.

The information contained in this Item 7.01, including Exhibit 99.1, is being furnished and shall not be deemed "filed" for purposes of Section 18 of the Securities Exchange Act of 1934, as amended (the "Exchange Act"), or otherwise subject to the liabilities of that section. The information in this Item 7.01, including Exhibit 99.1, shall not be deemed incorporated by reference into any filing under the Securities Act of 1933, as amended, or the Exchange Act, except as shall be expressly set forth by specific reference in such a filing.

Item 9.01. Financial Statements and Exhibits.

(d) Exhibits.

Exhibit Number	Description
99.1	Investor Presentation, dated July 2023.
104	Cover Page Interactive Data File (embedded within the Inline XBRL document).
	1

SIGNATURES

Pursuant to the requirements of the Securities Exchange Act of 1934, the registrant has duly caused this report to be signed on its behalf by the undersigned hereunto duly authorized.

Dated: July 11, 2023

TIGO ENERGY, INC.

By: /s/ Bill Roeschlein

Name: Bill Roeschlein
Title: Chief Financial Officer

2



Disclaimers Tigo

Forward Looking Statements

Certain statements included in this Presentation are not historical facts but are forward-looking statements, including for purposes of the safe harbor provisions under the United States Private Securities Litigation Reform Act of 1995. Forward-looking statements generally are accompanied by words such as "believe," "may," "will," "estimate," "continue," "anticipate," "intend," "expect," "should," "void," "project," "forecast," "predict," "potential," "seem," "seew," "future," "outlook," "target," and similar expressions that predict or indicate future events or trends or that are not statements historical matters, but the absence of these words does not mean that a statement is not forward-looking. These forward-looking statements include, in the statements and forecasts of other financial, performancial, performancial performance and operational metrics and projections of market opportunity; (2) statements savity our business strategy; (3) changes in the market for our services and technology, and expansion plans and opportunities; (4) our unit economics; (5) our projected technological developments, (6) current and future potential commercial and customer relationships; (7) the ability to operate efficiently at scale; and (8) anticipated investments in capital resources and research and development, and the effect of the investments are based on various assumptions, whether or not identified in this Presentation, and on the current expectations of our management and are not predictions of actual performance. These forward-looking statements are a subject to a number of risks and uncertainties, as set forth the section entitled "Risk Factors" and "Cautionary Note Regarding Forward-Looking Statements" in the Registration Statement on Form S-1 of Tigo Energy, Inc. filed with the U.S. Securities and Exchange Commission (the "SEC") on June 22, 2023, and in those documents that we have filed, or will file, with the escurities implied by these forward-looking statements. The risks and uncertainties above are not ex

Trademarks

We own or have rights to various trademarks, service marks and trade names that they use in connection with the operation of their respective businesses. This Presentation also contains trademarks, service marks, trade names and copyrights of third parties; which are the property of their respective owners. The use or display of third parties; detademarks, service marks, trade names or products in this Presentation is not intended to, and does not imply, a relationship with us, an endorsement or sponsorship by or of us, or a guarantee that we will work or will continue to work with such third parties. Solely for convenience, the trademarks, service marks, trade names and copyrights referred to in this Presentation may appear without the TM, SM, @ or @ symbols, but such references are not intended to indicate, in any way, that we or the any third-party will not assert, to the fullest extent under applicable law, their rights or the right of the applicable licensor to these trademarks, service marks, trade names and copyrights.

Industry and Market Data

Industry and market data used in this Presentation have been obtained from third-party industry publications and sources as well as from research reports prepared for other purposes. We have not independently verified the data obtained from these sources and cannot assure you of the reasonableness of any assumptions used by these sources or the data's accuracy or completeness.

Financial Information; Non-GAAP Financial Measures

Some of the historical financial information contained in this Presentation is unaudited and does not conform to Regulation S-X. Accordingly, such information and data may not be included in, may be adjusted in or may be presented differently in any future filing with the SEC. In addition, certain financial information and data contained in this Presentation, such as Adjusted EBITDA margin, have not been prepared in accordance with United States generally accepted accounting principles ("GAAP"). Adjusted EBITDA is defined as net earnings (loss) before interest expense, income tax expense (benefit), depreciation and amortization, as adjusted to exclude stock-based compensation and merger transaction related expenses. These non-GAAP financial measures, and other measures that are calculated using such non-GAAP measures, are an addition to, and not a substitute for or superior to, measures of financial performance prepared in accordance with GAAP and should not be considered as an alternative to revenue, operating income, profit before tax, net income or any other performance measures derived in accordance with GAAP. For the same reasons, we are unable to address the probable significance of the unavailable information, which could be material to future results.

We believe these non-GAAP measures of financial results, including on a forward-looking basis, provide useful information to management and investors regarding certain financial and business trends relating to our financial condition and results of operations. Our management uses these non-GAAP measures for trend analyses, for purposes of determining management incentive compensation, and for budgeting and planning purposes. We believe that the use of these non-GAAP measures with other similar companies, many of which present similar non-GAAP financial measures to resolve the results of the similar companies, many of which present similar non-FAAP financial measures to investors. However, there are a number of limitations related to the use of these non-GAAP measures and their nearest GAAP equivalents. For example, other companies may calculate non-GAAP measures differently, or may use other measures to calculate their financial performance, and therefore our non-GAAP measures may not be directly comparable to similarly titled measures of other companies. See the Appendix for reconciliations of these non-GAAP financial measures to the most directly comparable GAAP measures.





Tigo's Mission

Tigo's mission is to deliver smart hardware and software solutions that enhance **safety**, increase **energy yield**, and lower **operating costs** of residential, commercial, and utility-scale solar systems



Energy Intelligence (EI)













Higher ROI to Customers

Tigo offers lower cost systems with higher energy output, resulting in a more attractive ROI

Rapid 86%+ Y/Y Revenue Growth⁽¹⁾ in Large \$124B **TAM**

Gaining share in large and rapidly growing Solar and Energy Storage markets

Healthy Gross Margins(2)

Optimized architecture with low component count reduces cost base and increases product reliability

150+ Years of Combined **Management Experience**

Proven leadership team with public company experience

400+ Customers

are seeking multiple suppliers

Growing Share

Diverse and expanding global customer base with substantial new wins

Solar Optimizer & Inverter space is serviced

predominantly by two suppliers; customers

\$8.6 Million Q1 2023 Adj. EBITDA(3)

Capital-light business model

140 Patents(4)

Differentiated hardware and software solutions with significant entry barriers

Highlights

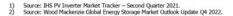
Investment

2022A Revenue Growth.
2022A Gross Margin of 30% and Q1 2023A Gross Margin of 36.7%
Q1 2023A Adjusted EBITDA excludes stock-based compensation and M&A transaction costs.
140 patents includes both awarded (124) and pending (16) patents as of July 7, 2023.



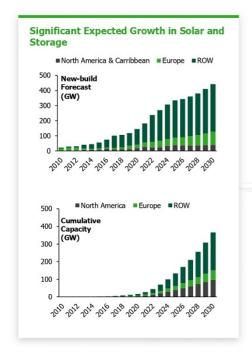


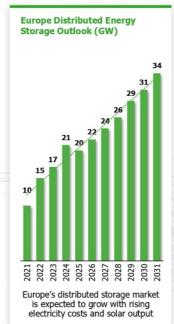




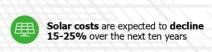



Solar and Storage: The Forefront of Renewables Expansion Tigo









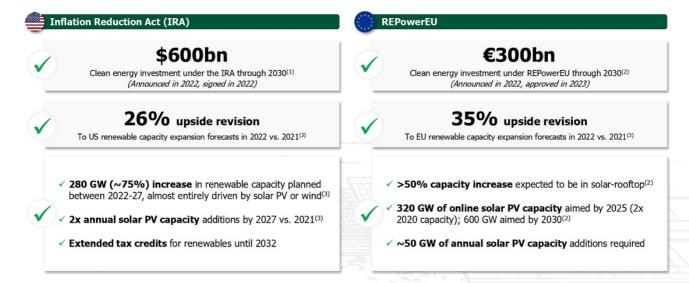


Sources: DOE, Greentech Media, Solar Energy Industries Association, RNEF, Lazard LCOE Analysis 2022, Ember Climate November 2022, Wood Mackenzie Europe Distributed Energy Storage Outlook 2022, U.S. Energy Information Administration.



Markets are experiencing tailwinds stronger than ever in the US and Europe

Tigo





American Clean Power Nov. 2, 2022. European Commission. International Energy Agency (IEA) Renewables 2022 report.





Tigo at a Glance





Tigo Makes Solar Energy Better

Tigo's Module-Level Power Electronics ("MLPE") and Energy Intelligence ("EI") Solution improve the safety, energy yield, and cost of solar across all three end markets (Residential, C&I, and Utility).



Europe and the US are Key Drivers of Growth

Energy costs are rising rapidly in Europe and the supply chain is less impacted by solar specific trade actions. As a result, Tigo is gaining traction in the region, accounting for 64% of 2022 revenue and 77% of 2022 bookings. The passage of IRA is expected to further enhance growth in the US.



Market Share Gains

Tigo offers a higher ROI for solar customers, and as a result, is winning share in both Europe and the US, having **recently won two significant Approved Vendor Lists.** Tigo believes it is **well positioned to gain market share** in a rapidly growing market.



Cutting Edge Storage & Energy Intelligence Software Offerings

New EI solution and recent software capacity acquisition have and are expected to continue to increase revenues and Annual Recurring Revenue ("ARR").



Asset-light & Resilient Supply Chain

Tigo leverages an asset-light approach through contract manufacturing with a substantial presence in Asia and planned addition in Eastern Europe, allowing the company to **scale** rapidly with minimal CapEx.

Select Customers & Partners

















Key Highlights

Revenue

881M | 850M 2022A

Q1 '23A

Adj. EBITDA \$2.5M | \$8.6M

2022A

Q1 '23A

27% | 64% | 9%

2022A Revenue NA | EMEA | ROW(1)

Lifetime Product Returns(2)

"NA | EMEA | ROW" refers to North America; Europe, Middle East and Africa; and Rest of World, respectively.
 As of June 2023.





Tigo MLPE and Energy Storage Solutions

Tigo'

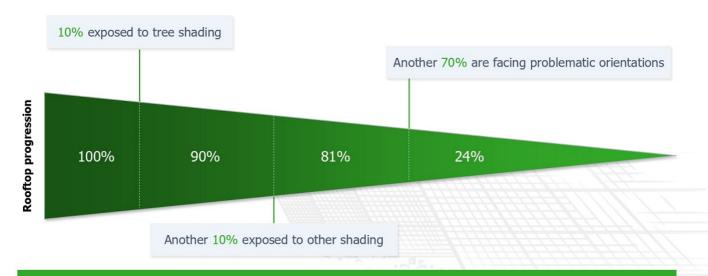
Tigo Bundles Proprietary Hardware and Software Into an Easy-to-Use Platform





Approximately 76% of Rooftops in the US Could Benefit From MLPE Solutions

Tigo[°]



Given the impediments in solar energy yields, energy optimizer and broader EBOS⁽¹⁾ solutions are mission critical

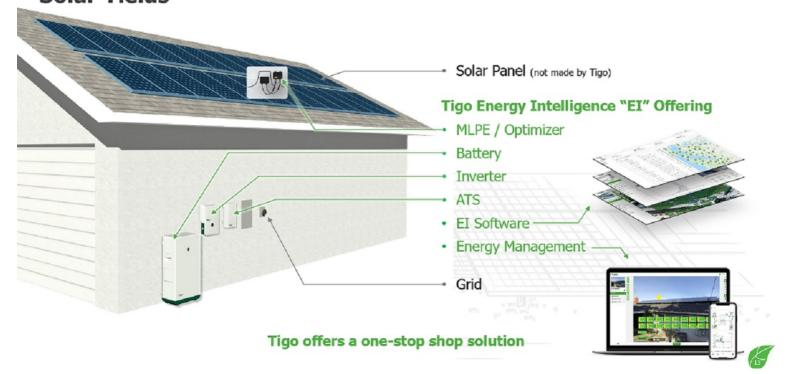
Source: TYGO Whitepaper — Maximizing Energy Harvest; Wood Mackenzie.

1) "EBOS" = Electrical balance-of-systems.



Our Solutions Are Strategically Placed to Enhance Solar Yields

Tígo



Tigo'

Tigo's Family of MLPE Solutions

Five MLPE Features Cater to All Solar End Markets











TS4-A-M

Functions

Monitoring

Equipment Required

CCA + TAP(1)

Description

 Enables module-level monitoring

TS4-A-F

Functions

Rapid Shutdown

Equipment Required

RSS Transmitter⁽¹⁾

Description

 Dedicated rapid shutdown device for one solar module up to 700W

TS4-A-2F

Functions

Rapid Shutdown for two panels

Equipment Required

RSS Transmitter⁽¹⁾

Description

Dedicated rapid shutdown device for two solar modules

TS4-A-S

Functions

- Monitoring
- Rapid Shutdown

Equipment Required

CCA + TAP(1)

Description

 Enables monitoring and rapid shutdown for modules up to 700W

TS4-A-0

Functions

- Optimization
- Monitoring
- Rapid Shutdown

Equipment Required

CCA + TAP(1)

Description

 Increase energy production with shaded & mismatched modules up to 700W⁽²⁾

Price & Functionality

CCA is defined as Cloud Connect Advanced data logger. TAP is defined as Tigo Access Point. RSS is defined as Rapid Shutdown System.
 Includes monitoring and rapid shutdown benefits as well.



Tigo

Tigo MLPE Serves All Three Solar Markets

Performance Optimization | Increase Energy Output

Tigo optimizers increase energy output from solar panels and decrease the losses from shading, module mismatch, degradation,



Safety | Enhance Safety & Compliance

Tigo solutions meet US NEC Rapid Shutdown regulatory compliance and other safety codes that protect first responders and are required in many countries



Visibility & Monitoring | Lower Operating Expenses

Tigo gives customers granular, module-level monitoring with its Energy Intelligence Platform. It identifies anomalies at the module level, increases bankability, and lowers maintenance expenses*



Residential













Tigo's Energy Intelligence Solution

Tigo



Through EI and its integrated software / analytics, Tigo aims to tackle one of the largest opportunities in the solar ecosystem: energy storage & management



EI is applicable to both the residential and C&I markets



EI is an extension of Tigo's existing core competency, and leverages existing go-to-market channels to achieve success

Energy Intelligence Hardware







Tigo Inverter

Tigo Battery

Tigo MLP

- · Tigo MLPE and Tigo cloud-enabled inverter with proprietary technology
- Tigo DC-coupled battery system
- Provides energy savings over traditional AC- coupled storage systems(1)







Building Loads

System Monitoring

- Integrated energy management system
- Expanded premium monitoring and Operations & Maintenance ("O&M") solutions

EI provides holistic energy management capability, incorporating efficient DC-coupled storage integration and intelligent monitoring solutions

*Assumes each AC/DC or DC/AC conversion is less than 100% efficient.



Tigo's Software and Analytics Offering

Software and Analytics platform provides a holistic energy management capability, powered by module-level monitoring and machine learning

R Residential C C&I





Software: Origination/Design

- · Site Assessment
- Design / Proposal
- Permitting / Code Compliance
- Construction Documents









Tigo

of data on solar system performance collected to date

Software: Premium Monitoring

- Real-time Data Acquisition
- Site Monitoring
- Production, Communication Alerts
- Portfolio Management





Analytics: Operations & Maintenance

- Production Analytics
- Remote Diagnosis
- Production Degradation
- Preventive Alerts







Analytics: Energy Management

- · System Optimization
- · Virtual Power Plant
- Grid Services



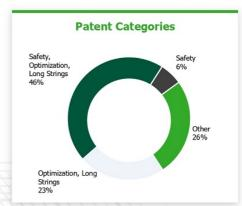
Years of Research, Development, Testing and Certification Tigo Have Created a Strong Competitive Position

Hardware Advantages

- Cost effective: Decades of experience designing solutions that minimize cost without compromising quality
- High MLPE Efficiency: 99.7%
- Manufacturable: Low component count, no custom Application-Specific Integrated-Circuits ("ASICs")
- Market-oriented and flexible: Strong pulse on changes in solar industry, and addressing its needs

Software Advantages

- Robust: Software development guidelines are based on rigorous standards (MISRA)⁽²⁾
- Maintainable: Modular design, well-thought architecture, and high-standards of coding style
- Supportable: Remote diagnostics, selfservice, and remote upgrades
- Efficient: Provides complete visibility for all installations



Tigo is uniquely positioned for today's higher-power modules

Year	MLPE Capacity	
2007	150W	
2012	200W	
2022	700W+	

Tigo's 140⁽¹⁾ patents confer a substantial competitive advantage

1) 140 patents includes both issued (124) and pending (16) patents as of July 7, 2023.
 MISRA refers to Motor Industry Software Reliability Association.



Technology Advantages



Selective Optimization & Deployment



Selective optimization uses less energy and increases reliability vs. constant optimization; selective deployment permits use of optimizers on panels and lowers cost vs. solutions that require optimizers on 100% of panels

Superior Energy Storage Architecture



DC-coupled architecture delivers higher "round-trip" energy savings at a lower cost vs. AC-coupled architectures that require additional AC-DC conversions

Compatibility



Unlike competitors' closed architectures (working only within their own family of products), Tigo's open MLPE architecture works with most string inverter and modules, and is uniquely compatible with today's higher-power modules

Software & Analytics



Platform provides holistic energy management capability, powered by module-level monitoring and machine learning

High Reliability



High reliability with <0.2%(2) lifetime product returns

140 Patents(1)



Patent-protected technology moat driven by strong R&D and culture of innovation

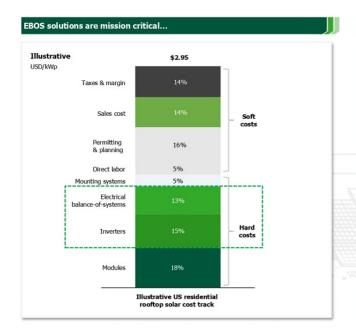
Tigo possesses key competitive advantages on price, performance, and flexibility

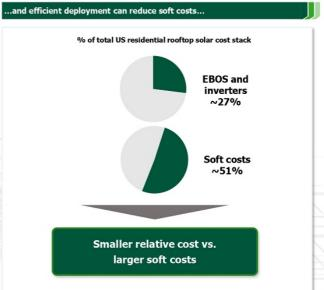
1) 140 patents includes both issued (124) and pending (16) patents as of July 7, 2023.
 Company data on current products.



Efficient Solutions That Reduce Soft Costs

Tigo[°]





Source: NREL - U.S. Solar Photovoltaic System and Energy Storage Cost Benchmarks, With Minimum Sustainable Price Analysis: Q1 2022.



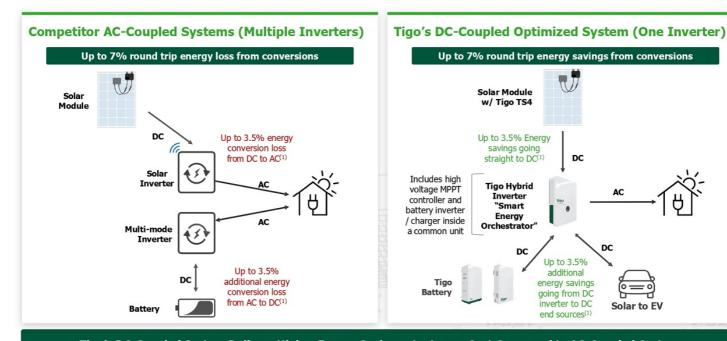
Tigo Compares Favorably Against Peers



	Tígo	⊖ ENPHASE	solar <mark>edge</mark>
MLPE + Inverter Price ⁽¹⁾	~17-19¢/watt	~37-38¢+/watt ⁽²⁾	~33-34¢/watt ⁽²⁾
MLPE Low Component Count	✓	×	×
Flexibility: Works with multiple inverters	✓	×	×
Selective Optimization & Deployment	✓	×	×
End Market Coverage	Residential, C&I, and Utility	Residential	Residential and C&I
Inverter Architecture ⁽³⁾	Open: DC-Coupled	Closed: AC-Coupled	Closed: DC-Coupled
Compatible w/ Lower Cost Battery Chemistries ⁽⁴⁾	✓	×	×
Software/Analytics Offering	1	√	✓
		We will see to be	y y V



Prices reflect MLPE and inverters in the residential market.
 Enphase, SolarEdge, Wall Street Equity Research.
 Open and Closed refers to the ability to work with other components outside their own family of products including ATS, inverter, and battery module.
 Compatible with all current battery chemistries including Lithium Iron Phosphate (LFP).



Tigo's DC-Coupled System Delivers Higher Energy Savings at a Lower Cost Compared to AC-Coupled Systems





2022 Financial Highlights

\$81M

2022A Revenue

86%+Y/Y Growth(1)

2022A Gross Margin

\$124B

Total Addressable Market

27% | 64% | 9%

2022 Revenue NA | EMEA | ROW(2) \$2.5M

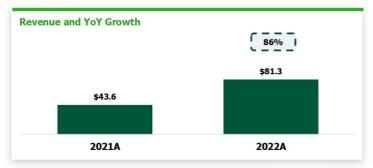
2022A Adj. EBITDA(3)

2022A Revenue Growth.

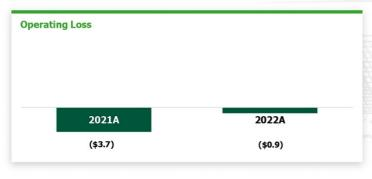
"NA | EMEA | ROW" refers to North America; Europe, Middle East and Africa; and Rest of World, respectively.
2022A Adjusted EBITDA excludes stock-based compensation and MSA transaction costs.



Key Metrics Tigo









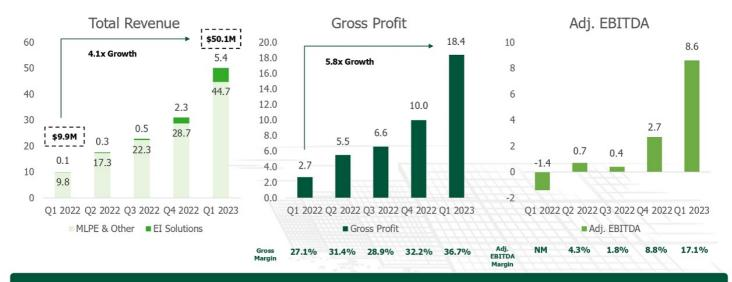
Note: All figures presented in millions of US dollars. A reconciliation of non-GAAP metrics is provided in the Appendix.

1) Adjusted EBITDA excludes stock-based compensation and M&A transaction expenses.



Scaling with Profitable Growth

Tigo de la composição d



Tigo prioritizes healthy growth to scale revenue and profitability metrics together

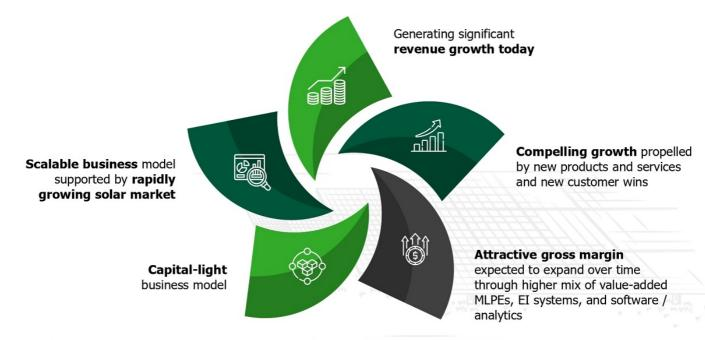


Diverse Array of Global Customers

Tigo











Why Customers Choose Tigo



Tigo Offers Lower Cost Systems with Higher Energy Output, Resulting in More Attractive ROI



Complete onestop solution



- · Rapid Shutdown
- Module-level monitoring software
- · Hybrid Inverter
- ATS
- · Battery Storage
- · Software & Analytics

Improved PV performance, energy yield, & reliability



- Increased energy yield through selective optimization
- High reliability supported by lower component count vs. competitors and higher MLPE efficiency resulting in less heat
- · Low product returns
- · 25-year warranty

Lower initial investment costs



- Only pay for optimization where needed (i.e. selective optimization)
- Works with most standard inverter

Easy to install



- · Mobile app commissioning
- · 10 seconds per module
- Continuous online educational training
- · No ground wire required
- Water- and corrosionresistant
- Seamless integration between modules and battery devices



EBITDA Reconciliation (Yearly)

Calendar Year	2021A	2022A (\$7.0)	
Net Income	(\$4.9)		
+ Total other expenses, net	1.0	6.0	
+ Provision for income taxes	0.2	0.1	
+ Depreciation & Amortization	0.4	0.6	
EBITDA	(\$3.3)	(\$0.3)	
Stock-Based Compensation	0.2	0.8	
M&A Transaction Expenses		2.0	
Adj. EBITDA ⁽¹⁾	\$(3.1)	\$2.5	



¹⁾ Adj. EBITDA excludes stock-based compensation and M&A transaction costs.

EBITDA Reconciliation (Quarterly)

Calendar Year	Q1 2022	Q2 2022	Q3 2022	Q4 2022	Q1 2023
Net Income	(\$5.7)	\$0.2	(\$2.4)	\$0.9	\$6.9
+ Total other expenses, net	4.1	0.4	0.4	1.3	0.9
+ Provision for income taxes	-	-	-	0.1	-
+ Depreciation & Amortization	0.1	0.1	0.2	0.2	0.3
EBITDA	(\$1.5)	\$0.7	(\$1.9)	\$2.3	\$8.1
Stock-Based Compensation	0.0	(0.1)	0.3	0.4	0.4
M&A Transaction Expenses	-	-	2.0	-	0.1
Adj. EBITDA ⁽¹⁾	\$(1.4)	\$0.7	\$0.4	\$2.7	\$8.6



¹⁾ Adj. EBITDA excludes stock-based compensation and M&A transaction costs.